



SECRET STRATEGY FOR

Hare & Hounds

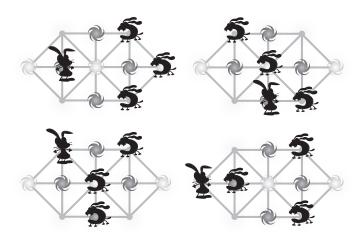
The Secret: Master the Winning Patterns

Hare & Hounds appears to be a simple game, but it is hard for beginning players to develop a clear strategy. This is a good thing! Underlying the game movements is a strong mathematical pattern. Once you learn this and practice the moves, you will become a powerful player able to overwhelm your opponents.

While the math will guide you, you also need to use common sense: never make a move that will put you in jeopardy of losing. If you find yourself in a bad spot, back up and practice the moves you made that brought you to that position.

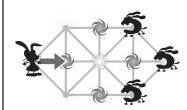
The Math Strategy

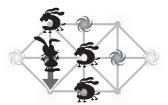
At the end of each of your turns, you want the four tokens (yours and your opponent's together) to be in a pattern where one token is on an orange spiral (shown here as light gray), one token is on a purple spiral (shown here in dark gray), and two tokens are on unmarked spots. If you follow this pattern throughout the game, you will most likely win. This strategy works for both the Hare and the Hounds.



Four Examples of Tokens that are On Pattern

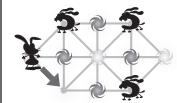
Strategy Moves for the Hare






The Best Start Move


This Move Stays
On Pattern

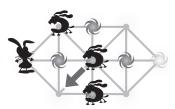




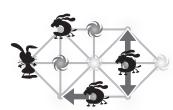
If you can't make a move that stays on the winning pattern, move so the Hounds can't move onto this pattern themselves and get back on pattern your next move. Here are two examples.

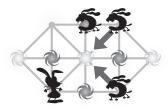
Strategy Moves for the Hounds





These Moves Keep Hounds On Pattern





Any of these moves will win, but move the bottom hound to win quickest. Both of these moves stay on pattern... but you will lose if you move the bottom hound. Use your common sense!